STEIN CR6-40

12.500 Lm

!Heat-High Voltage-Peak-Protected **Does Not Produce Frequency Interference**

Marine Grade Downlight

Information

This Special Product, Equipped With High Lumen Power And An Elegant Design, Has Been Designed To Operate In All Adverse Condition Underwater This Product Is Completely Waterproof And Provides You With High-Powered Seamless And Comfortable Lighting While You're On Your Yatch The STEIN Difference **ALWAYS BETTER**



Power Consumption: 40 Watt Voltage 12 OR 24 VDC Driver...... Internal Driver

Light Source...... High Power Led Lumens...... Real 5.000 Lm

Fixture Lumens...... 12.500 Lm

Light Color..... Standart White 6.500k OR Blue



Temp Control

Does Not Cause Fire

Voltage Limit





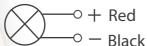


Material

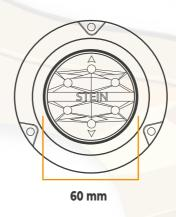


Steel

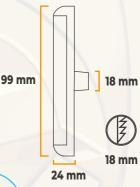
Connection



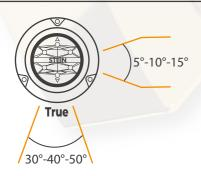








Mounting Position





To make the best use of light efficiency the lens angles have been specially optimized to create a parallel light on the sea surface. For example, horizontally at 30°-40°-50° and vertically at 5°-10°-15°, with different angles complementing each other, providing an excellent pattern on the water surface

Standart Light Colors



Optional Light Colors



Certifications

