# STEIN BR6-40

# 12.500 Lm

### !Heat-High Voltage-Peak-Protected **Does Not Produce Frequency Interference**

**Marine Grade Downlight** 

#### **Information**

This Special Product, Equipped With High Lumen Power And An Elegant Design, Has Been Designed To Operate In All Adverse Condition Underwater This Product Is Completely Waterproof And Provides You With High-Powered Seamless And Comfortable Lighting While You're On Your Yatch The STEIN Difference ALWAYS BETTER



Power Consumption: 40 Watt Voltage ..... 12 OR 24 VDC Driver...... Internal Driver Light Source...... High Power Led

Lumens...... Real 5.000 Lm

Fixture Lumens...... 12.500 Lm

Light Color..... Standart White 6.500k OR Blue



**Temp Control** 

**Does Not** Cause Fire

**Voltage Limit** 







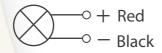
## Material

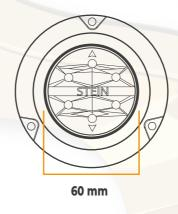


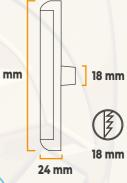




**Connection** 

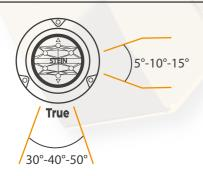








### **Mounting Position**





To make the best use of light efficiency the lens angles have been specially optimized to create a parallel light on the sea surface. For example, horizontally at 30°-40°-50° and vertically at 5°-10°-15°, with different angles complementing each other, providing an excellent pattern on the water surface

**Standart Light Colors** 



**Optional Light Colors** 



Certifications

